Paul Rosen

paul.rosen@utah.edu @paulrosenphd https://cspaul.com



Visualization for Data Science DS-4630 / CS-5630 / CS-6630

Managing Projects with Git

Git is a distributed version-control system

- Terminology: In git-speak, a "version" is called a "commit."
- Git keeps track of the history of your commits, so you can go back and look at earlier versions or just give up on the current version and go back to some earlier version.
- Can be used to implement a variety of software configuration management models and workflows



Git is a distributed version-control system

- You keep your files in a *repository* on your local machine.
- You synchronize your repository with a remote repository on a server (in our case, GitHub).
 - You protect your code from system crashes by synchronizing with the server.
 - If you move from one machine to another, you can pick up the changes by synchronizing with the server.
 - If you work on a team, other people's uploads can be synchronized using the server.



Git Tools

- A collection of <u>many</u> tools
 - Very flexible
- You can do anything the model permits
 - Including shooting yourself in the foot
- Need to understand the underlying model



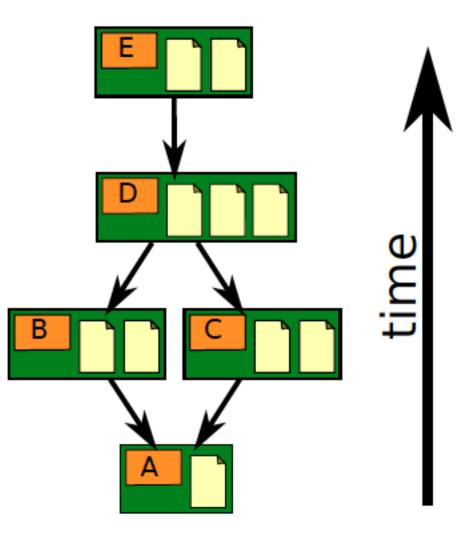
Groups of Git commands

- Setup and branch management
 - init, checkout, branch, clone
- Modify
 - add, delete, rename, commit
- Get information
 - status, diff, log
- Create reference points
 - tag, branch
- Synchronization with remote
 - push, pull, fetch, sync



Repository Contains

- files & directories
- commits
- ancestry relationships

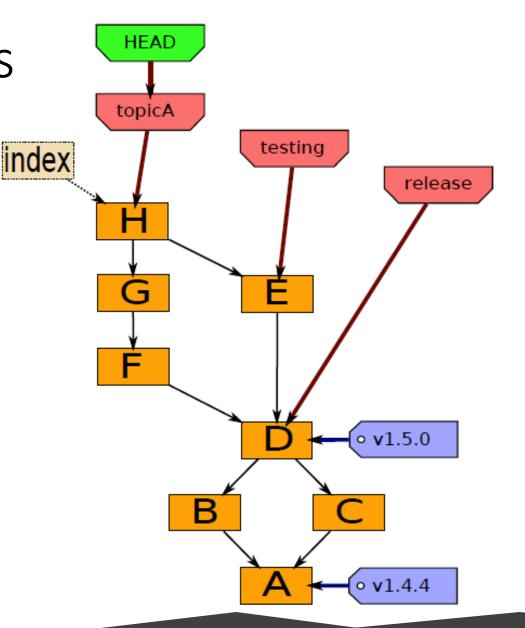




http://edgyu.excess.org/git-tutorial/2008-07-09/intro-to-git.pdf

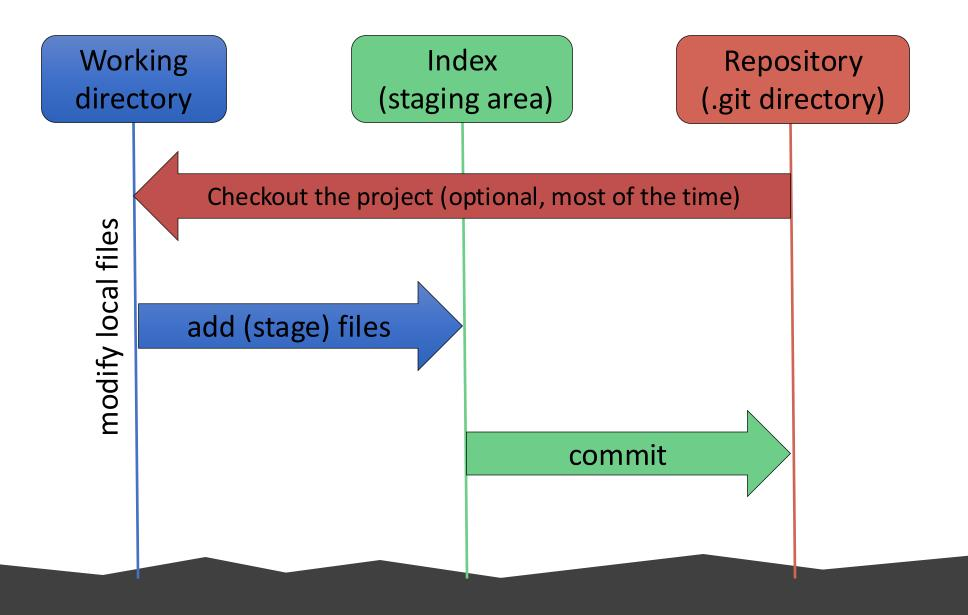
Ancestry graph features

- form a directed acyclic graph (DAG)
- Commits
 - Snapshots of file status
- Tags
 - identify versions of interest
 - including "releases"
- Branches
 - divergent path for source code modification
- HEAD
 - is current checkout
 - usually points to a branch
- Index
 - "staging area"
 - what is to be committed



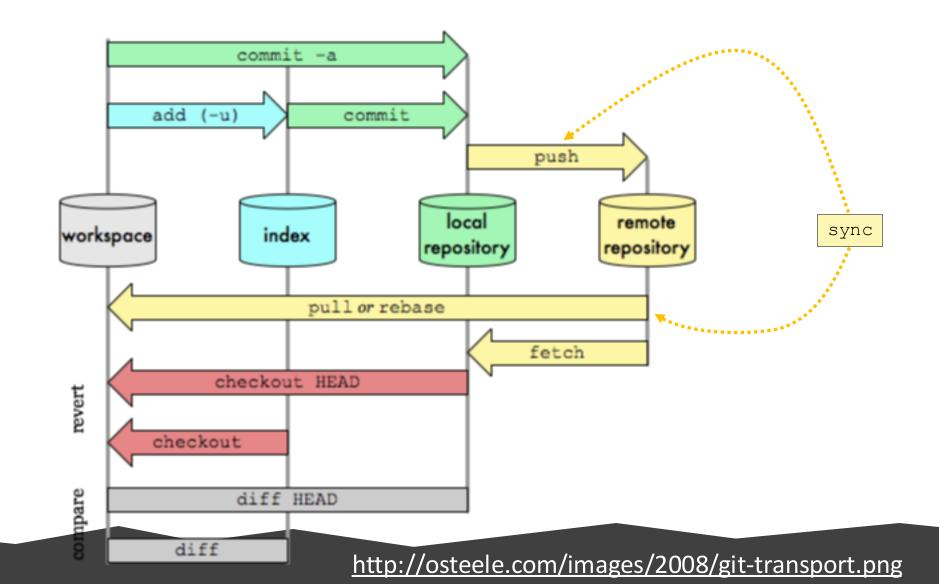


Local Operations





Git transport commands





Git Software

- Windows
 - Git command line tools <u>https://git-scm.com/download/win</u>
 - Git GUI <u>https://tortoisegit.org/</u> (also requires download of command line tools)
- MAC
 - Install xcode and the command-line tools
 - https://developer.apple.com/xcode/
 - <u>http://railsapps.github.io/xcode-command-line-tools.html</u>
- Linux
 - git should already be installed. If not, use the appropriate package manager (e.g. apt or yum) to install it.



Getting Started

- Create a GitHub account, if you don't already have one (<u>https://github.com/</u>)
 - GitHub Education account is optional (<u>https://education.github.com/discount_requests/new</u>)
- Checkout the assignments for link to setup your repositories
- Once the repository is created (this can take a few minutes) determine the remote path and pick a local directory for code.



Finding Remote Path

Search or jump to 🕧 Pull requests Issues Marketplace Explore 🌲 🕂 🖓 🖓	Search or jump to / Pull requests Issues Marketplace Explore	🌲 + - 👬
▲ USFDataVisualization / s19-PaulRosenPhD Private 1 ★ Star 0 % Fork 0	USFDataVisualization / s19-PaulRosenPhD Private	★ Star 0 % Fork 0
↔ Code ① Issues 0 ① Pull requests 0 □ Projects 0 □ Wiki Insights ☆ Settings	↔ Code ① Issues 0	
s19-PaulRosenPhD created by GitHub Classroom Edit Manage topics	s19-PaulRosenPhD created by GitHub Classroom	Edit
⑦ 1 commit	© 1 commit	ವೆ್ತ GPL-3.0
Branch: master - New pull request Create new file Upload files Find file Clone or download -		_
PaulRosenPhD Initial commit Latest commit 2962491 3 days ago	Branch: master - New pull request Create new file Upload files	Find file Clone or download ▼
LICENSE Initial commit 3 days ago	PaulRosenPhD Initial commit Clone with HTTP	Ū.
README.md Initial commit 3 days ago	E LICENSE Initial commit	vith SVN using the web URL.
EB README.md	README.md Initial commit	om/USFDataVisualizati
	I README.md Open in Desktop	Download ZIP
Data-Visualization-Skeleton		
USF CIS 4930/6930-002: Data Visualization (Skeleton Code)	Data-Visualization-Skeleton	
	USF CIS 4930/6930-002: Data Visualization (Skeleton Code)	





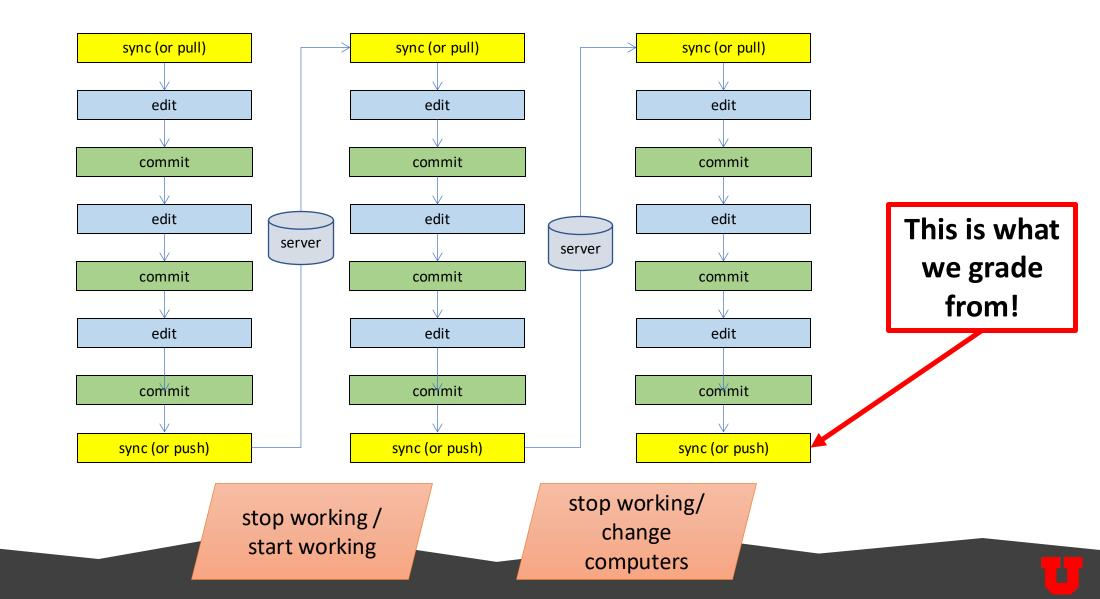
-

Sample session commands

- > git clone <remote_path> <local_directory>
- > cd <local_directory>
- > git pull
- > touch newfile.txt
- > git add newfile.txt
- > git commit -m "added a new file"
- > git push



Suggested workflow





References

- <u>http://book.git-scm.com/index.html</u>
- <u>http://excess.org/article/2008/07/ogre-git-tutorial/</u>
- <u>http://www-cs-students.stanford.edu/~blynn/gitmagic/</u>
- <u>http://progit.org/book/</u>
- <u>http://www.geekherocomic.com/2009/01/26/who-needs-git/</u>
- Many YouTube videos
 - ex. <u>https://www.youtube.com/watch?v=HVsySz-h9r4</u>



